


KEYSTONE SPECS

Window Tint

Insulated glass options are available for all window types. Glass and acrylic have different tints.

Glass/Acrylic



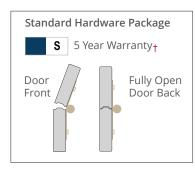
Laminate



Hardware

Includes roller, track, and accessories for a strong and lasting door system.





Insulation

Long Recess (Shaker)

Panel Styles

Long

Long V-Groove

Add insulation for thermal efficiency, noise reduction, durability, and minimal upkeep.

Short Recess (Shaker)

Short

Short V-Groove

Long H-Groove



i3 R8 Steel + Insulation + Steel




Steel + 2 Insulation Layers + Steel

Standard Steel Paint Colors

Long-Lasting baked-on enamel paint.

Paint*



















Wood Grain*







Popular Powder Coat Finishes[^]

Steel (Embossed)

Solid



Metallic



NEW! Woodgrain Finish

Long-lasting powder coat woodgrain.





Wood



Maple





Gold

Pecan

Fiber



Dark

Walnut







^{***} Please obtain physical samples before ordering. ***

[†] See manufacturer's written warranty for details and limitations.

[∧] Powder coated doors must be insulated.